


Acoustic Camera Array Fibonacci120 AC Pro

120 Channel System for Beamforming and Holography – Far Field and Near Field



The Fibonacci array is the first Acoustic Camera that allows near field as well as far field measurements.

The aluminum structure of the array guarantees the maximum possible acoustic transparency as well as a precise microphone alignment. Due to the spiral microphone arrangement, beamforming achieves the highest possible spatial resolution and the best possible map dynamics.

In combination with the NoiseImage analysis software, the specially optimized microphone arrangement allows the user to use the Fibonacci array for holography (SONAH and HELS) and standard beamforming analyses. The array comes as default with an integrated Intel® RealSenseTM Depth Camera which features Full HD resolution and the ability to record depth information. If you want to measure pass-by application or holography, the Baumer camera is the best choice.

BENEFITS

- Easy handling and accurate microphone positioning
- Beamforming and holography methods can be used with the same hardware
- Minimizes reflections, sound pressure doubling effects on the surface, and imposed resonance effects due to the acoustically transparent array design

APPLICATIONS

- Environmental noise control
- Pass-by measurements of vehicles
- Wind tunnel measurements
- Acoustic leakage detection
- Low-frequency sound sources in the near field
- High-frequency sound sources in the far field



Fibonacci array measurement set up



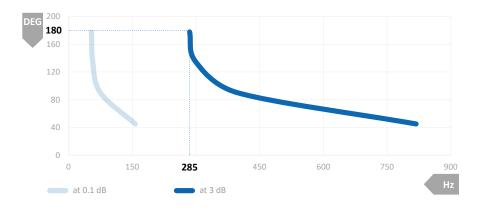
www.gfaitech.com Datasheet



Acoustic Camera Array Fibonacci120 AC Pro

SIZE AND WEIGHT		
Array-body dimensions	79 x 79 x 17 cm	
Weight	9 kg	
FEATURES		
Video camera	Intel® RealSense™ Depth Camera D435 Optional: Baumer VCXG-25C	
Resolution	1920 x 1080 (Full HD)	
OPERATING CONDITIONS		
Ingress protection code	IP20	
Cable length to data recorder	up to 20 m (on request: 50 m)	
Operating environment	0 °C- 35 °C, up to 80 % RH (RealSense) 0 °C- 45 °C, up to 80 % RH (Baumer)	


MICROPHONE DATA		
Microphones	Electret condenser capsule + special designed preamplifier	
Frequency response	20 kHz - 60 kHz (< 15 dB) 100 Hz - 15 kHz (< 0.5 dB) 20 Hz - 20 kHz (< 3 dB)	
Max. sound pressure level	130 dB at 3 % THD	
Noise level	27 dB(A)	
Sensitivity	20 mV/Pa	
ARRAY DATA		
Channels	120	
Recommended measurement distance	SONAH: 10 – 20 cm HELS: 0 – 10 cm BF: > 0.8 m	
Acoustic mapping range	7 dB – 130 dB	
Recommended mapping frequencies	SONAH: 40 Hz – 2 kHz HELS: 30 Hz – 400 Hz BF: 262 Hz – 20 kHz	
Dynamic range*	16 dB – 25 dB, up to 50 dB with advanced algorithms	



Calculation of the lowest frequency (Hz) at 180° opening angle (DEG)

© gfai tech GmbH 01/2023

www.gfaitech.com E-Mail: info@gfaitech.de Tel.: +49 (0)30 81 45 63-750



 $^{^{*}}$ Distance to the source: 1 m; calculation points: 90.000